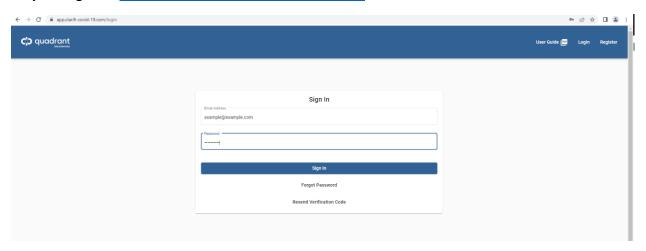
HOW TO REMOVE PROFILE FROM SCHOOL COVID-19 TESTING

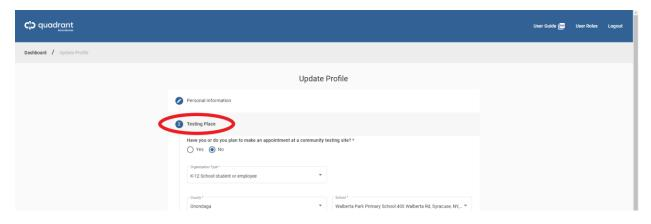
Step 1. Login on https://app.clarifi-covid-19.com/login



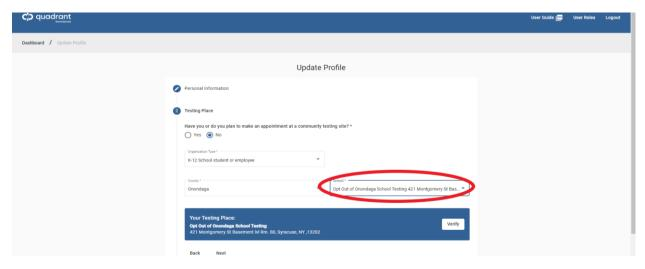
Step 2. Click "Edit Profile"



Step 3. Click "Testing Place"



Step 4. Click on the "School" dropdown and select "Opt Out Of Onondaga School Testing".



Step 5. Click "Verify"

Update Profile		
•	0	Personal Information
	2	Testing Place
		Have you or do you plan to make an appointment at a community testing site? * Yes No
		Organization Type* K-12 School student or employee
		County * Onondaga ** Opt Out of Onondaga School Testing 421 Montgomery St Bas*
		Your Testing Place: Opt Out of Onondage School Testing 421 Montgomery St Basement Ivl Rin. 80, Syracuse, NY,13202
		Back Next

Step 6. Click "Save Profile"

